

Powered By:



REMINGTON RESEARCH GROUP

January 2024

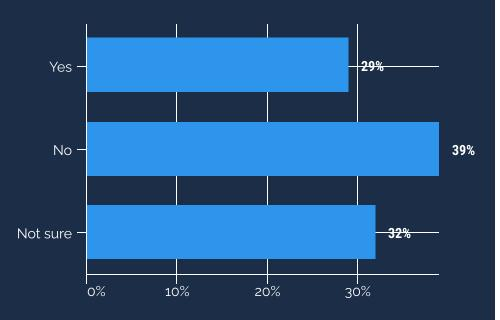
Missouri Statewide

Survey conducted January 24 through January 25, 2024. 719 likely 2024 November Election voters participated in the survey. Survey weighted to match expected turnout demographics for the 2024 November Election. Margin of Error is +/-3.9% with a 95% level of confidence. Totals do not always equal 100% due to rounding. Survey conducted by Remington Research Group on behalf of Missouri Scout.

Q1: Do you want to amend the Missouri Constitution to allow the Missouri Gaming Commission to regulate licensed sports wagering in Missouri?

Yes: 29% No: 39%

Not sure: 32%



By PARTY:

Column %	Republican	Democrat	Non-partisan
Yes	21%	37%	34%
No	44%	31%	38%
Not Sure	35%	31%	28%

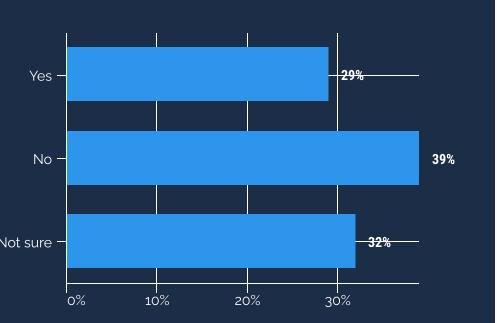
By GENDER:

Column %	Female	Male
Yes	24%	35%
No	36%	41%
Not Sure	40%	24%

Q1: Do you want to amend the Missouri Constitution to allow the Missouri Gaming Commission to regulate licensed sports wagering in Missouri? (continued)

Yes: 29% No: 39%

Not sure: 32%



By IDEOLOGY:

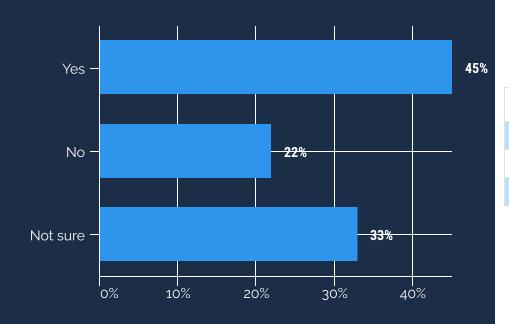
Column %	Very Conservative	Somewhat Conservative	Moderate	Progressive
Yes	18%	33%	39%	34%
No	47%	41%	30%	29%
Not Sure	36%	25%	31%	27%

Column %	COLUMBIA	BALANCE	KANSAS CITY	SPRINGFIELD	ST. LOUIS
Yes	31%	26%	33%	23%	29%
No	53%	38%	34%	46%	36%
Not Sure	16%	36%	33%	31%	35%

Q2: Do you want to amend the Missouri Constitution to forbid foreign countries from funding initiatives, prohibit taxes on property by initiative, and require initiatives to pass in a majority of congressional districts to take effect?

Yes: 45% No: 22%

Not sure: 33%



By PARTY:

Column %	Republican	Democrat	Non-partisan
Yes	53%	33%	46%
No	17%	31%	19%
Not Sure	30%	36%	35%

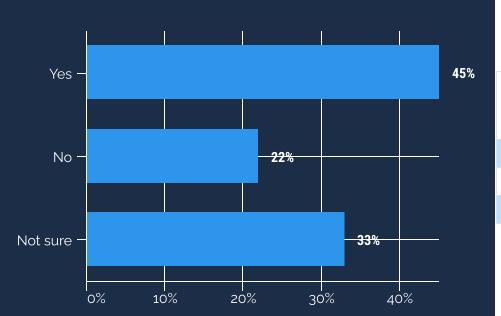
By GENDER:

Column %	Female	Male
Yes	39%	52%
No	23%	20%
Not sure	38%	27%

Q2: Do you want to amend the Missouri Constitution to forbid foreign countries from funding initiatives, prohibit taxes on property by initiative, and require initiatives to pass in a majority of congressional districts to take effect? (Continued)

Yes: 45% No: 22%

Not sure: 33%



By IDEOLOGY:

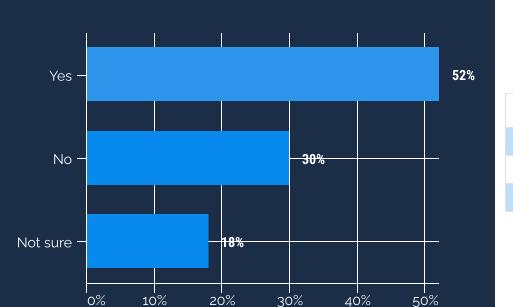
	,			
Column %	Very Conservative	Somewhat Conservative	Moderate	Progressive
Yes	53%	45%	43%	33%
No	18%	24%	19%	29%
Not sure	29%	31%	37%	38%

Column %	COLUMBIA	Balance	KANSAS CITY	SPRINGFIELD	ST. LOUIS
Yes	54%	51%	42%	49%	42%
No	22%	14%	20%	18%	25%
Not sure	24%	35%	37%	32%	32%

Q3: Do you want to amend the Missouri Constitution to remove Missouri's ban on abortion, but allow abortions to be restricted or banned after Fetal Viability except to protect the life or health of the woman?

Yes: 52% No: 30%

Not sure: 18%



By PARTY:

Column %	Republican	Democrat	Non-partisan
Yes	45%	62%	53%
No	35%	23%	30%
Not sure	20%	16%	17%

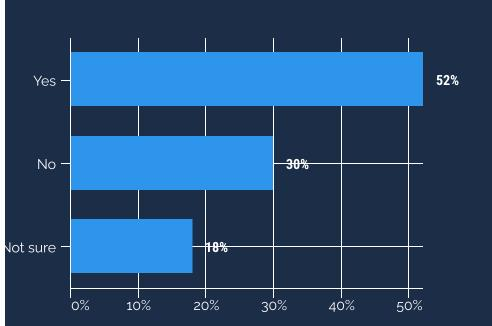
By GENDER

Column %	Female	Male
Yes	55%	49%
No	28%	32%
Not sure	17%	20%

Q3: Do you want to amend the Missouri Constitution to remove Missouri's ban on abortion, but allow abortions to be restricted or banned after Fetal Viability except to protect the life or health of the woman? (Continued)

Yes: 52% No: 30%

Not sure: 18%



By IDEOLOGY:

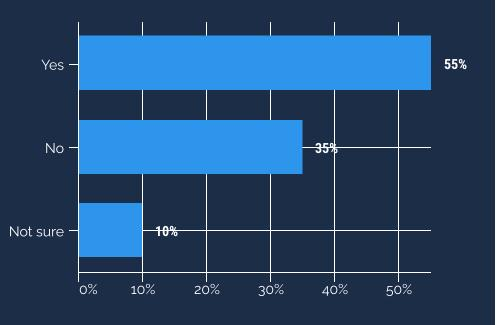
Column %	Very Conservative	Somewhat Conservative	Moderate	Progressive
Yes	40%	57%	66%	52%
No	42%	26%	15%	31%
Not sure	18%	17%	19%	17%

Column%	COLUMBIA	BALANCE	KANSAS CITY	SPRINGFIELD	ST. LOUIS
Yes	60%	58%	55%	47%	49%
No	25%	23%	21%	36%	36%
Not sure	15%	20%	23%	18%	15%

Q4: Do you want to amend Missouri law to increase minimum wage next year to \$13.75 per hour, and the following year to \$15.00 per hour?

Yes: 55% No: 35%

Not sure: 10%



By PARTY:

Column %	Republican	Democrat	Non- partisan
Yes	32%	87%	58%
No	56%	6%	33%
Not sure	12%	6%	9%

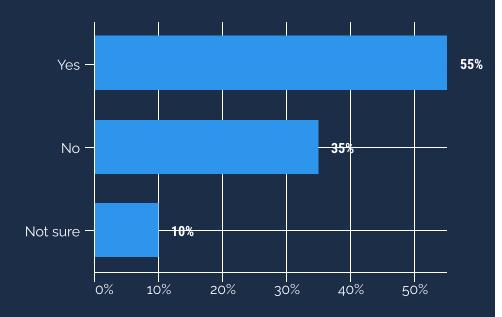
By GENDER:

Column %	Female	Male
Yes	58%	52%
No	30%	41%
Not sure	12%	7%

Q4: Do you want to amend Missouri law to increase minimum wage next year to \$13.75 per hour, and the following year to \$15.00 per hour?

Yes: 55% No: 35%

Not sure: 10%



By IDEOLOGY:

Column %	Very Conservative	Somewhat Conservative	Moderate	Progressive
Yes	36%	47%	70%	86%
No	56%	43%	17%	7%
Not sure	8%	10%	13%	7%

Column %	COLUMBIA	BALANCE	KANSAS CITY	SPRINGFIELD	ST. LOUIS
Yes	49%	44%	61%	55%	56%
No	48%	43%	30%	37%	33%
Not sure	3%	14%	9%	8%	11%

DEMOGRAPHICS

DMA	%
Columbia	8%
Kansas City	24%
Springfield	15%
St. Louis	41%
Balance	11%

GENDER	%
Female	53%
Male	47%

Party	%
Republican	47%
Democrat	32%
Non-Partisan	21%

IDEOLOGY	%
Very conservative	36%
Somewhat conservative	22%
Moderate	25%
Liberal	17%

For More Information...



Missouri Scout is a private news service covering state politics. For subscription information, contact Dave at dave@moscout.com



Remington Research Group is a polling firm that specializes in automated IVR technology. The firm was founded in an effort to provide more reliable and affordable polling for campaigns throughout the country. For more information, contact Titus Bond at tbond@remingtonresearchgroup.com