

Powered By:



REMINGTON RESEARCH GROUP

March 2023

Missouri Statewide

Survey conducted March 22 through March 23, 2023. 1,478 likely 2024 November Election voters participated in the survey. Survey weighted to match expected turnout demographics for the 2024 November Election. Margin of Error is +/-3% with a 95% level of confidence. Totals do not always equal 100% due to rounding. Survey conducted by Remington Research Group on behalf of Missouri Scout.

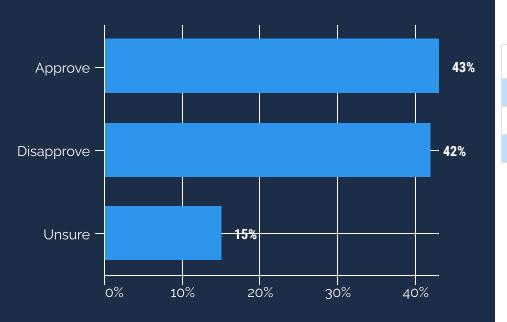
Q1: Do you approve or disapprove of Josh Hawley's job

as senator?

Approve: 43%

Disapprove: 42%

Unsure: 15%



By PARTY:

	Democrat	Republican	Independent
Approve	73%	5%	33%
Disapprove	9%	82%	53%
Unsure	18%	13%	14%

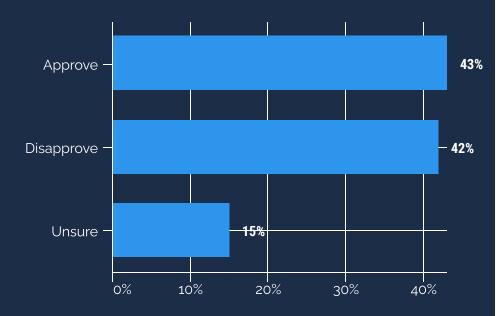
	Female	Male
Approve	40%	46%
Disapprove	41%	42%
Unsure	19%	11%

Q1: Do you approve or disapprove of Josh Hawley's job as senator? (CONTINUED)

Approve: 43%

Disapprove: 42%

Unsure: 15%



By IDEOLOGY:

	Very conservative	Somewhat conservative	Moderate	Liberal
Approve	75%	52%	16%	5%
Disapprove	9%	30%	69%	86%
Unsure	16%	19%	15%	9%

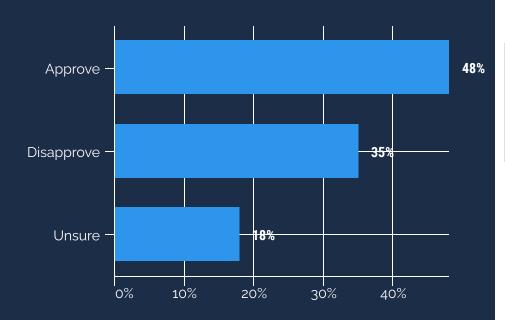
Column %	COLUMBIA	BALANCE	KANSAS CITY	SPRINGFIELD	ST. LOUIS
Approve	49%	48%	37%	51%	40%
Disapprove	34%	38%	47%	32%	46%
Unsure	17%	15%	16%	17%	14%

Q2: Do you approve or disapprove of Mike Parson's job as governor of Missouri?

Approve: 48%

Disapprove: 35%

Unsure: 18%



By PARTY:

Column %	Republican	Democrat	Non-Partisan
Approve	73%	20%	34%
Disapprove	9%	66%	45%
Unsure	18%	14%	21%

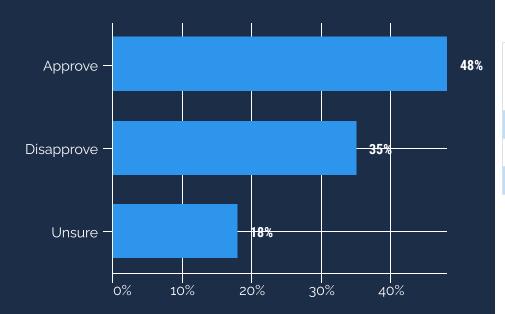
Column %	Female	Male
Approve	46%	49%
Disapprove	34%	36%
Unsure	20%	15%

Q2: Do you approve or disapprove of Mike Parson's job as governor of Missouri? (CONTINUED)

Approve: 48%

Disapprove: 35%

Unsure: 18%



By IDEOLOGY:

Column %	Very conservative	Somewhat conservative	Moderate	Liberal
Approve	72%	58%	31%	9%
Disapprove	10%	27%	49%	75%
Unsure	19%	15%	20%	15%

Column %	COLUMBIA	BALANCE	KANSAS CITY	SPRINGFIELD	ST. LOUIS
Approve	53%	62%	41%	58%	42%
Disapprove	30%	25%	38%	27%	38%
Unsure	17%	12%	21%	15%	18%

Q3: The state legislature is considering various tax relief measures. Which of the follow would be your preferred action?

Cut the corporate tax rate: 4%

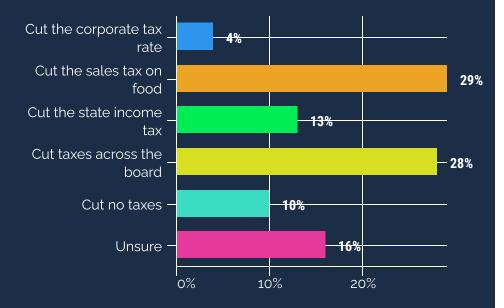
Cut the sales tax on food: 29%

Cut the state income tax: 13%

Cut taxes across the board: 28%

Cut no taxes: 10%

Unsure: 16%



By PARTY:

Column %	Republican	Democrat	Non-Partisan
Cut the corporate tax rate	5%	5%	2%
Cut the sales tax on food	23%	37%	33%
Cut the state income tax	14%	11%	13%
Cut taxes across the board	37%	18%	26%
Cut no taxes	6%	13%	14%
Unsure	16%	17%	12%

Q3: The state legislature is considering various tax relief measures. Which of the follow would be your preferred action? (CONTINUED)

Cut the corporate tax rate: 4%

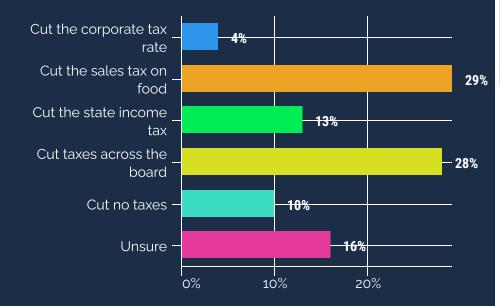
Cut the sales tax on food: 29%

Cut the state income tax: 13%

Cut taxes across the board: 28%

Cut no taxes: 10%

Unsure: 16%



Column %	Female	Male	Column %
Cut the corporate tax rate	5%	3%	Cut the corporate tax rate
Cut the sales tax on food	31%	27%	Cut the sales tax on food
Cut the state income tax	11%	15%	Cut the state income tax
Cut taxes across the board	27%	30%	Cut taxes across the board
Cut no taxes	8%	12%	Cut no taxes
Unsure	18%	13%	Unsure

Q3: The state legislature is considering various tax relief measures. Which of the follow would be your preferred action? (CONTINUED)

Cut the corporate tax rate: 4%

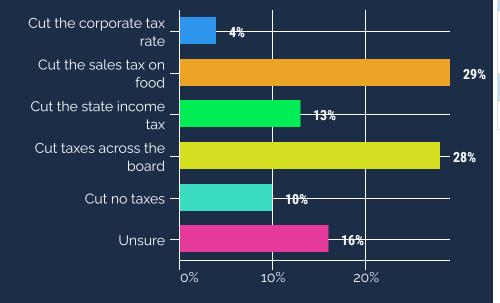
Cut the sales tax on food: 29%

Cut the state income tax: 13%

Cut taxes across the board: 28%

Cut no taxes: 10%

Unsure: 16%



By IDEOLOGY:

Column %	Very conservative	Somewhat conservative	Moderate	Liberal
Cut the corporate tax rate	6%	2%	3%	4%
Cut the sales tax on food	22%	29%	32%	43%
Cut the state income tax	12%	15%	14%	7%
Cut taxes across the board	39%	32%	18%	16%
Cut no taxes	6%	7%	16%	15%
Unsure	15%	15%	17%	16%

Q3: The state legislature is considering various tax relief measures. Which of the follow would be your preferred action? (CONTINUED)

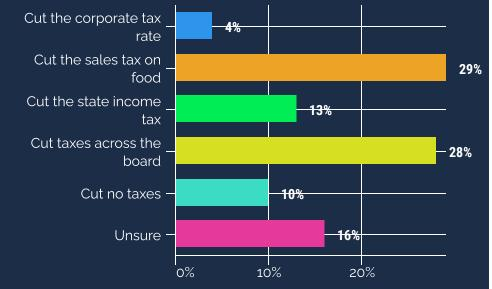
Cut the corporate tax rate: 4% Cut the sales tax on food: 29%

Cut the state income tax: 13%

Cut taxes across the board: 28%

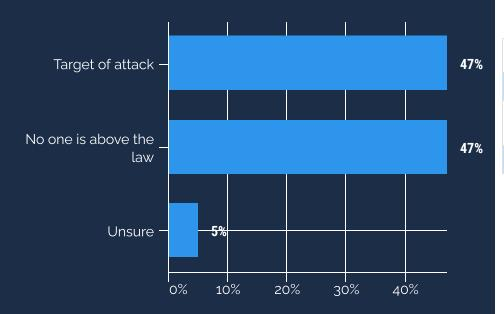
Cut no taxes: 10%

Unsure: 16%



Column %	COLUMBIA	BALANCE	KANSAS CITY	SPRINGFIELD	ST. LOUIS
Cut the corporate tax rate	4%	3%	3%	2%	4%
Cut the sales tax on food	24%	44%	34%	30%	27%
Cut the state income tax	15%	6%	13%	12%	13%
Cut taxes across the board	21%	24%	26%	31%	29%
Cut no taxes	16%	5%	9%	12%	11%
Unsure	20%	18%	16%	36%	

Q4: From you have heard about the possible indictment of Donald Trump, which best describes your reaction? Donald Trump is the target of a political attack: 47% No one is above the law: 47% Unsure: 5%



By PARTY:

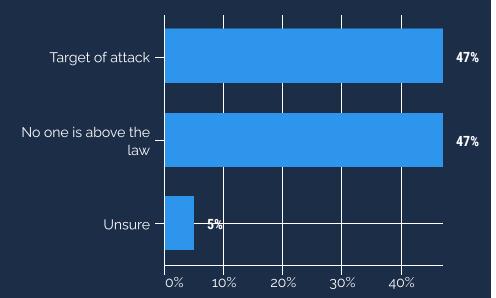
Column %	Republican	Democrat	Non- Partisan
Target of attack	79%	4%	33%
No one is above the law	14%	92%	62%
Unsure	7%	4%	5%

Column %	Female	Male
Target of attack	43%	48%
No one is above the law	51%	47%
Unsure	6%	5%

Q4: From you have heard about the possible indictment of Donald Trump, which best describes your reaction? (CONTINUED)

Donald Trump is the target of a political attack: 47% No one is above the law: 47%

Unsure: 5%



By IDEOLOGY:

Column %	Very conservative	Somewhat conservative	Moderate	Liberal
Target of attack	84%	59%	19%	6%
No one is above the law	11%	35%	75%	90%
Unsure	5%	6%	6%	5%

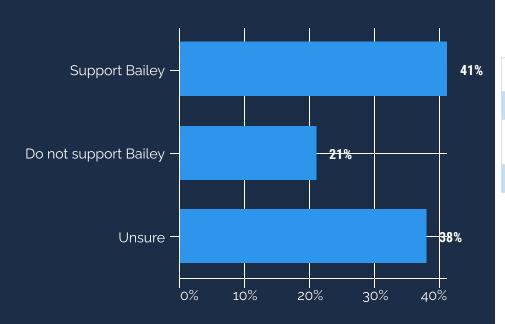
Column %	COLUMBIA	BALANCE	KANSAS CITY	SPRINGFIELD	ST. LOUIS
Target of attack	50%	55%	41%	56%	41%
No one is above the law	46%	42%	54%	40%	53%
Unsure	4%	3%	6%	4%	6%

Q5: Attorney General Andrew Bailey is seeking a court order to oust Saint Louis City Prosecutor Kim Gardner. Do you support Bailey's action?

Yes, I support Bailey: 41%

No, I do not support Bailey: 21%

Unsure: 38%



By PARTY:

Column %	Republican	Democrat	Non-Partisan
Yes, I support Bailey	57%	21%	37%
No, I do not support Bailey	7%	39%	23%
Unsure	36%	40%	40%

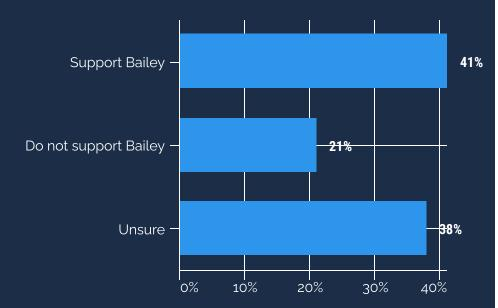
Column %	Female	Male
Yes, I support Bailey	37%	46%
No, I do not support Bailey	19%	23%
Unsure	44%	31%

Q5: Attorney General Andrew Bailey is seeking a court order to oust Saint Louis City Prosecutor Kim Gardner. Do you support Bailey's action? (CONTINUED)

Yes, I support Bailey: 41%

No, I do not support Bailey: 21%

Unsure: 38%



By IDEOLOGY:

	•			
Column %	Very conservative	Somewhat conservative	Moderate	Liberal
Yes, I support Bailey	57%	51%	30%	19%
No, I do not support Bailey	8%	14%	26%	43%
Unsure	35%	34%	44%	38%

Column %	COLUMBIA	BALANCE	KANSAS CITY	SPRINGFIELD	ST. LOUIS
Yes, I support Bailey	41%	28%	25%	28%	58%
No, I do not support Bailey	23%	19%	24%	17%	21%
Unsure	36%	52%	52%	55%	22%

DEMOGRAPHICS

DMA	%
Columbia	8%
Kansas City	24%
Springfield	15%
St. Louis	41%
Balance	11%

GENDER	%
Female	53%
Male	47%

Party	%
Republican	47%
Democrat	32%
Non-Partisan	21%

IDEOLOGY	%
Very conservative	36%
Somewhat conservative	22%
Moderate	25%
Liberal	17%

For More Information...



Missouri Scout is a private news service covering state politics. For subscription information, contact Dave at dave@moscout.com



Remington Research Group is a polling firm that specializes in automated IVR technology. The firm was founded in an effort to provide more reliable and affordable polling for campaigns throughout the country. For more information, contact Titus Bond at tbond@remingtonresearchgroup.com