

Powered By:



REMINGTON RESEARCH GROUP

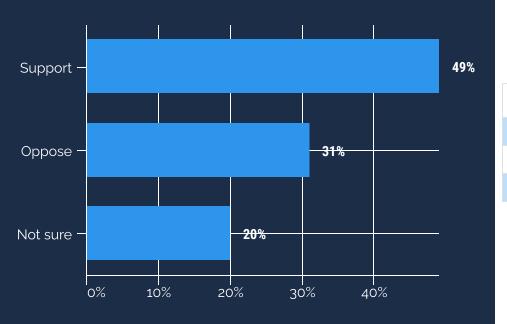
September 2023

Missouri Statewide

Survey conducted September 20 through September 21, 2023. 800 likely 2024 General Election voters participated in the survey. Survey weighted to match expected turnout demographics for the 2024 General Election. Margin of Error is +/-3.8% with a 95% level of confidence. Totals do not always equal 100% due to rounding.

Q1: The United Auto Workers has started a strike against automakers. Generally speaking, do you support or oppose the striking workers?

Support: 49% |
Oppose: 31%
Not sure: 20%



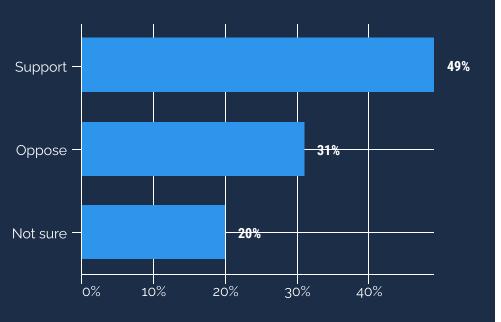
By PARTY:

Column %	Republican	Democrat	Non-partisan
Support	28%	78%	50%
Oppose	48%	7%	31%
Not sure	23%	15%	18%

Column %	Female	Male
Support	52%	45%
Oppose	24%	40%
Not sure	25%	14%

Q1: The United Auto Workers has started a strike against automakers. Generally speaking, do you support or oppose the striking workers? (Continued)

Support: 49% Oppose: 31% Not sure: 20%



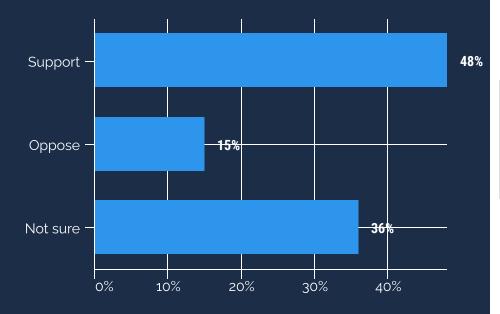
By IDEOLOGY:

Column %	Very Conservative	Somewhat Conservative	Moderate	Liberal
Support	27%	33%	63%	84%
Oppose	52%	44%	15%	5%
Not sure	21%	23%	22%	11%

Column %	COLUMBIA	BALANCE	KANSAS CITY	SPRINGFIELD	ST. LOUIS
Support	43%	32%	47%	39%	59%
Oppose	37%	40%	28%	11%	29%
Not Sure	19%	28%	25%	28%	11%

Q2: The Justice Department is taking Google to court alleging that they've illegally maintained a monopoly. Generally speaking, do you support or oppose breaking up Google's monopoly over internet searches?

Support: 48% Oppose: 15% Not sure: 36%



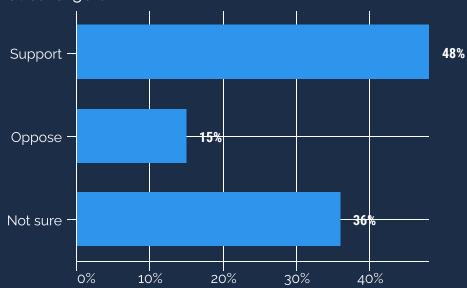
By PARTY:

Column %	Republican	Democrat	Non-partisan
Support	53%	41%	50%
Oppose	11%	23%	16%
Not sure	36%	37%	35%

Column %	Female	Male
Support	45%	52%
Oppose	12%	20%
Not sure	43%	28%

Q2: The Justice Department is taking Google to court alleging that they've illegally maintained a monopoly. Generally speaking, do you support or oppose breaking up Google's monopoly over internet searches? (Continued)

Support: 48% Oppose: 15% Not sure: 36%



By IDEOLOGY:

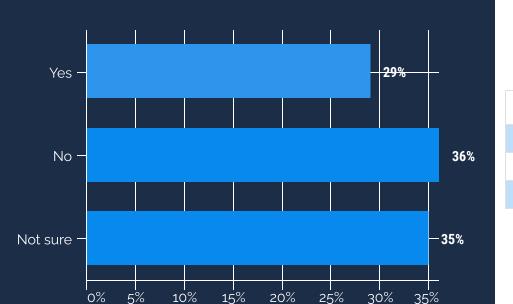
Column %	Very Conservative	Somewhat Conservative	Moderate	Liberal
Support	53%	46%	43%	53%
Oppose	10%	19%	14%	20%
Not sure	36%	35%	43%	27%

Column %	COLUMBIA	Balance	KANSAS CITY	SPRINGFIELD	ST. LOUIS
Support	58%	61%	43%	56%	43%
Oppose	12%	15%	18%	13%	16%
Not sure	30%	24%	39%	30%	41%

Q3: Do you think the trade agreements that the United States has negotiated in the past have been good for the American economy?

Yes: 29% No: 36%

Not sure: 35%



By PARTY:

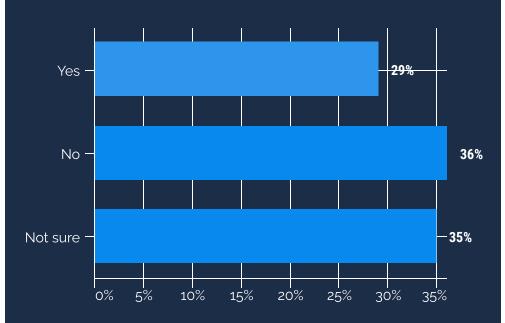
Column %	Republican	Democrat	Non-partisan
Yes	14%	50%	29%
No	53%	12%	34%
Not sure	33%	38%	37%

Column %	Female	Male
Yes	28%	29%
No	25%	48%
Not sure	46%	23%

Q3: Do you think the trade agreements that the United States has negotiated in the past have been good for the American economy? (Continued)

Yes: 29% No: 36%

Not sure: 35%



By IDEOLOGY:

Column %	Very Conservative	Somewhat Conservative	Moderate	Liberal
Yes	7%	34%	33%	46%
No	57%	39%	27%	12%
Not sure	36%	27%	39%	42%

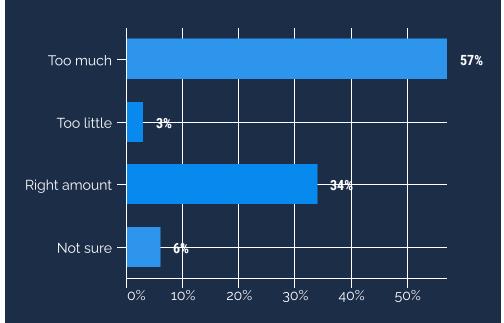
Column%	COLUMBIA	BALANCE	KANSAS CITY	SPRINGFIELD	ST. LOUIS
Yes	24%	25%	26%	26%	34%
No	31%	50%	34%	36%	34%
Not sure	45%	25%	40%	38%	33%

Q4: Do you think you pay too much, too little or about the right amount of taxes?

I pay too much in taxes: 57%
I pay too little in taxes: 3%

I pay about the right amount of taxes: 34%

Not sure: 6%



By PARTY:

Column %	Republican	Democrat	Non-partisan
Too much	77%	32%	53%
Too little	0%	3%	7%
Right amount	20%	57%	34%
Not sure	4%	8%	6%

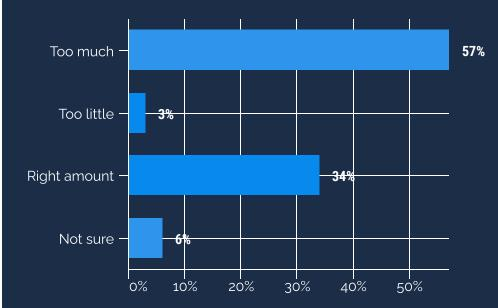
Column%	Female	Male
Too much	55%	60%
Too little	2%	3%
Right amount	38%	31%
Not sure	5%	6%

Q4: Do you think you pay too much, too little or about the right amount of taxes? (Continued)

I pay too much in taxes: 57%
I pay too little in taxes: 3%

I pay about the right amount of taxes: 34%

Not sure: 6%



By IDEOLOGY:

Column %	Very Conservative	Somewhat Conservative	Moderate	Liberal
Too much	88%	64%	47%	18%
Too little	0%	1%	4%	8%
Right amount	10%	33%	37%	69%
Not sure	2%	2%	13%	5%

Column%	COLUMBIA	BALANCE	KANSAS CITY	SPRINGFIELD	ST. LOUIS
Too much	59%	70%	57%	62%	51%
Too little	3%	1%	3%	4%	3%
Right amount	27%	29%	35%	26%	40%
Not sure	12%	0%	5%	7%	5%

Q5: Generally speaking, are you worried about the nation's budget deficit?

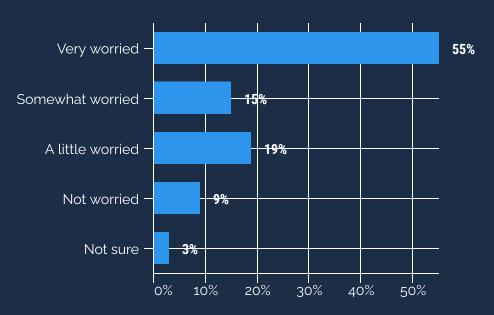
Very worried: 55%

Somewhat worried: 15%

A little worried: 19%

Not worried at all: 9%

Not sure: 3%



By PARTY:

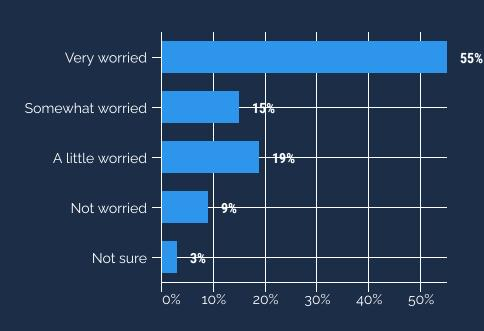
Column %	Republican	Democrat	Non- partisan
Very worried	79%	22%	51%
Somewhat worried	10%	21%	16%
A little worried	6%	40%	16%
Not worried	4%	15%	11%
Not sure	1%	3%	7%

Column %	Female	Male
Very worried	50%	61%
Somewhat worried	20%	8%
A little worried	19%	19%
Not worried	7%	10%
Not sure	4%	2%

Q5: Generally speaking, are you worried about the nation's budget deficit? (Continued)

Somewhat worried: 15% A little worried: 19% Not worried at all: 9% Not sure: 3%

Very worried: 55%



$D_{i,j}$ D_{i

By IDEOLOGY:							
Column %	Very Conservative	Somewhat Conservative			Moderate		Liberal
Very worried	84%		67%		34%		25%
Somewhat worried	5%		19%		22%		12%
A little worried	3%		10%		27%		45%
Not worried	7%		3%		11%		17%
Not sure	1%		2%		7%		1%
	By DMA:						
Column %	COLUMBIA	BALA	NCE	KANSA CITY	S SPI	RINGFIELD	ST. LOUIS
Very worried	45%	84%		52%	61%	6	48%
Somewhat worried	28%	8%		18%	16%	6	11%
		5%					
A little worried	22%	5%		16%	13%	6	26%

2%

0%

11%

3%

7%

3%

11%

4%

Not worried

Not sure

4%

0%

DEMOGRAPHICS

DMA	%
Columbia	8%
Kansas City	24%
Springfield	15%
St. Louis	41%
Balance	11%

GENDER	%
Female	53%
Male	47%

Party	%
Republican	47%
Democrat	32%
Non-Partisan	21%

IDEOLOGY	%
Very conservative	27%
Somewhat conservative	28%
Moderate	26%
Liberal	18%

For More Information...



Missouri Scout is a private news service covering state politics. For subscription information, contact Dave at dave@moscout.com



Remington Research Group is a polling firm that specializes in automated IVR technology. The firm was founded in an effort to provide more reliable and affordable polling for campaigns throughout the country. For more information, contact Titus Bond at tbond@remingtonresearchgroup.com