

Powered By:



October 2023

Missouri Statewide

Survey conducted October 26 through October 27, 2023. 763 likely 2024 November Election voters participated in the survey. Survey weighted to match expected turnout demographics for the 2024 November Election. Margin of Error is +/-3.8% with a 95% level of confidence. Totals do not always equal 100% due to rounding. Survey conducted by Remington Research Group on behalf of Missouri Scout.

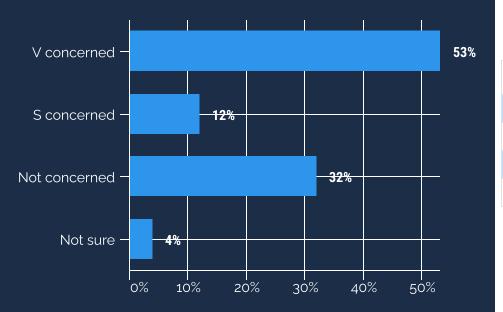
Q1: How concerned are you about Joe Biden's age impacting his ability to be president?

Very concerned: 53%

Somewhat concerned: 12%

Not concerned at all: 32%

Not sure: 4%



By DMA:

Column %	Columbia	Kansas City	Springfield	St. Louis	Balance
V concerned	51%	56%	65%	44%	64%
S concerned	15%	11%	8%	12%	12%
Not concerned	27%	29%	24%	40%	21%
Not sure	6%	4%	2%	4%	3%

Column %	Republican	Democrat	Non-Partisan
V concerned	88%	6%	47%
S concerned	6%	18%	14%
Not concerned	3%	73%	33%
Not sure	3%	4%	6%

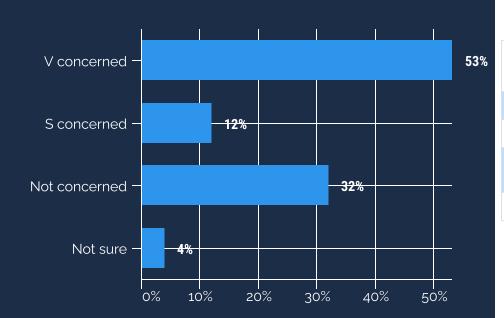
Q1: How concerned are you about Joe Biden's age impacting his ability to be president?

Very concerned: 53%

Somewhat concerned: 12%

Not concerned at all: 32%

Not sure: 4%



By GENDER:

Column %	Female	Male
V concerned	52%	54%
S concerned	9%	14%
Not concerned	34%	29%
Not sure	5%	3%

Column %	Very Conservative	Somewhat Conservative	Moderate	Progressive
V concerned	87%	65%	28%	4%
S concerned	4%	15%	15%	17%
Not concerned	7%	14%	52%	76%
Not sure	1%	6%	5%	3%

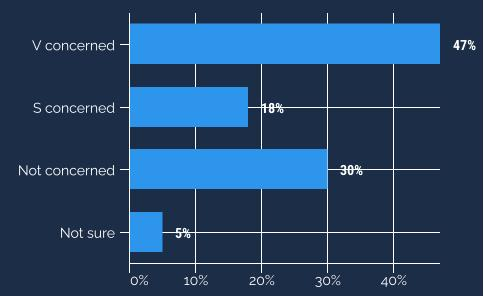
Q2: How concerned are you about Congressional Republicans' ability to govern?

Very concerned: 47%

Somewhat concerned: 18%

Not concerned at all: 30%

Not sure: 5%



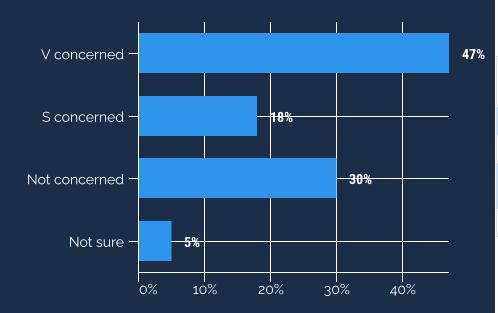
By DMA:

Column %	Columbia	Kansas City	Springfield	St. Louis	Balance
V concerned	50%	48%	38%	52%	41%
S concerned	17%	20%	15%	18%	19%
Not concerned	26%	28%	42%	26%	36%
Not sure	7%	4%	5%	4%	4%

Column %	Republican	Democrat	Non- Partisan
V concerned	20%	84%	54%
S concerned	23%	9%	22%
Not concerned	52%	4%	20%
Not sure	5%	3%	5%

Q2: How concerned are you about Congressional Republicans' ability to govern?

Very concerned: 47% Somewhat concerned: 18% Not concerned at all: 30% Not sure: 5%



By GENDER:

Column %	Female	Male
V concerned	47%	48%
S concerned	18%	19%
Not concerned	30%	30%
Not sure	6%	3%

Column %	Very Conservative	Somewhat Conservative	Moderate	Progressive
V concerned	25%	33%	65%	86%
S concerned	19%	28%	17%	6%
Not concerned	51%	35%	14%	3%
Not sure	5%	4%	3%	5%

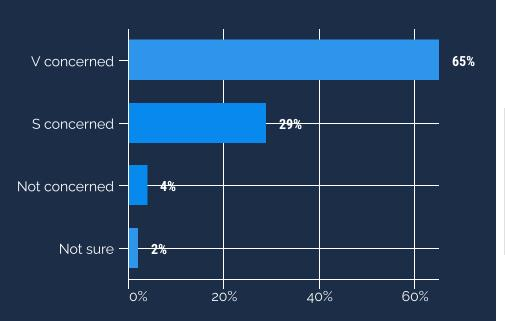
Q3: How concerned are you about the war in the Middle East and the involvement of more countries?

Very concerned: 65%

Somewhat concerned: 29%

Not concerned at all: 4%

Not sure: 2%



By DMA:

<i>Dy Di II</i> (1					
Column %	Columbia	Kansas City	Springfield	St. Louis	Balance
V concerned	64%	52%	65%	67%	87%
S concerned	24%	41%	28%	29%	11%
Not concerned	9%	6%	5%	2%	3%
k I = L = =	.07	-0/	-0/	-0/	~0/

Column %	Republican	Democrat	Non-Partisan
V concerned	74%	57%	56%
S concerned	24%	33%	35%
Not concerned	1%	6%	7%
Not sure	0%	4%	2%

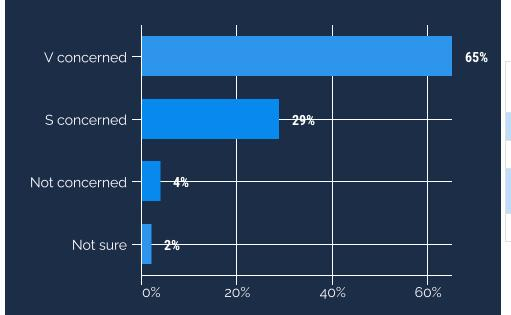
Q3: How concerned are you about the war in the Middle East and the involvement of more countries?

Very concerned: 65%

Somewhat concerned: 29%

Not concerned at all: 4%

Not sure: 2%



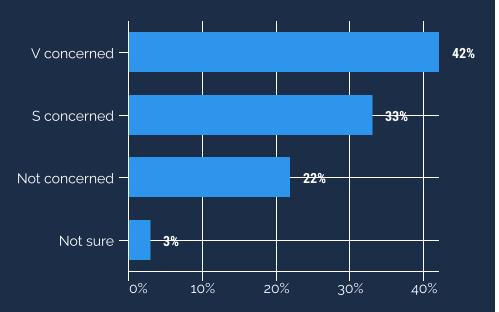
By GENDER:

	,	
Column %	Female	Male
V concerned	71%	58%
S concerned	23%	36%
Not concerned	3%	5%
Not sure	3%	1%

Column %	Very Conservative	Somewhat Conservative	Moderate	Progressive
V concerned	73%	66%	53%	63%
S concerned	21%	30%	40%	30%
Not concerned	5%	3%	3%	5%
Not sure	1%	1%	4%	2%

Q4: How concerned are you about the possibility of the US falling into a recession?

Very concerned: 42% Somewhat concerned: 33% Not concerned at all: 22% Not sure: 3%



By DMA:

Column %	Columbia	Kansas City	Springfield	St. Louis	Balance
V concerned	43%	44%	40%	38%	51%
S concerned	28%	30%	36%	35%	38%
Not concerned	26%	23%	22%	24%	11%
Not sure	3%	3%	2%	4%	0%

Column %	Republican	Democrat	Non- Partisan
V concerned	60%	19%	34%
S concerned	33%	39%	26%
Not concerned	4%	39%	37%
Not sure	3%	3%	3%

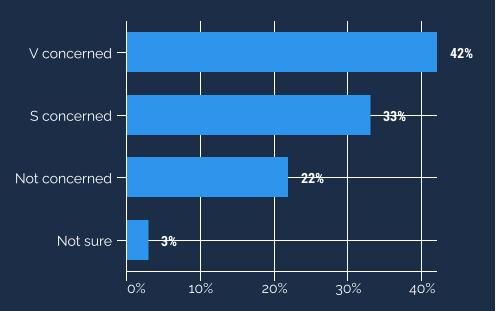
Q4: How concerned are you about the possibility of the US falling into a recession?

Very concerned: 42%

Somewhat concerned: 33%

Not concerned at all: 22%

Not sure: 3%



By GENDER:

Column %	Female	Male
V concerned	44%	38%
S concerned	33%	34%
Not concerned	20%	25%
Not sure	3%	3%

Column %	V Conservative	S Conservative	Moderate	Progressive
V concerned	64%	50%	26%	8%
S concerned	28%	37%	35%	37%
Not concerned	6%	8%	37%	51%
Not sure	2%	5%	2%	3%

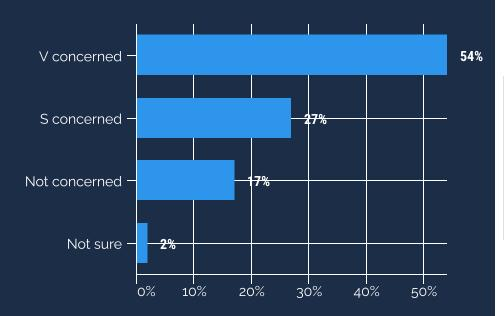
Q5: How concerned are you about the federal government's national debt?

Very concerned: 54%

Somewhat concerned: 27%

Not concerned at all: 17%

Not sure: 2%



By DMA:

Column %	Columbia	Kansas City	Springfield	St. Louis	Balance
V concerned	60%	53%	57%	51%	59%
S concerned	24%	25%	25%	30%	25%
Not concerned	16%	19%	16%	17%	13%
Not sure	0%	2%	2%	2%	2%

Column %	Republican	Democrat	Non- Partisan
V concerned	84%	17%	42%
S concerned	14%	43%	31%
Not concerned	1%	37%	23%
Not sure	1%	2%	4%

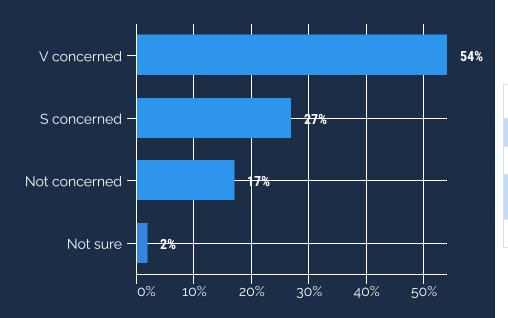
Q5: How concerned are you about the federal government's national debt?

Very concerned: 54%

Somewhat concerned: 27%

Not concerned at all: 17%

Not sure: 2%



By GENDER:

Column %	Female	Male
V concerned	52%	56%
S concerned	28%	26%
Not concerned	16%	18%
Not sure	3%	0%

Column %	V Conservative	S Conservative	Moderate	Progressive
V concerned	83%	65%	35%	7%
S concerned	12%	26%	39%	43%
Not concerned	5%	7%	22%	49%
Not sure	1%	2%	4%	1%

DEMOGRAPHICS

DMA	%
CLMBA	8%
KC	24%
SPRGFLD	15%
STL	41%
BALANCE	11%

GENDER	%
Female	53%
Male	47%

PARTY	%
Republican	47%
Democrat	32%
Non-Partisan	21%

IDEOLOGY	%
Very conservative	36%
Somewhat conservative	22%
Moderate	25%
Progressive	17%

For More Information...



Missouri Scout is a private news service covering state politics. For subscription information, contact Dave at dave@moscout.com



Remington Research Group is a polling firm that specializes in automated IVR technology. The firm was founded in an effort to provide more reliable and affordable polling for campaigns throughout the country. For more information, contact Titus Bond at tbond@remingtonresearchgroup.com